# Tired of Sinusitis Pain and Pressure?

Instant relief that lasts

## Quick recovery



Sinusitis, Balloon Sinus Dilation, and You



### What are the Sinuses?

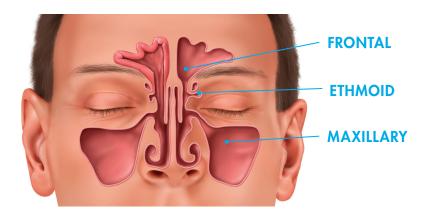
Paranasal sinuses are air filled pockets located in the head. There are four pairs of sinuses:

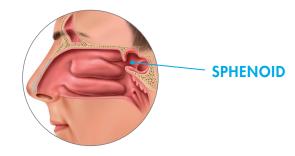
- Maxillary sinuses
- Frontal sinuses
- Ethmoid sinuses
- Sphenoid sinuses

### How do Healthy Sinuses Work?

When you breath in air, mucus in sinuses humidifies the air and collects bacteria and pollutants.







Tiny hairs lining the sinus move the mucus (with pollutants) out of the sinus, into your throat.

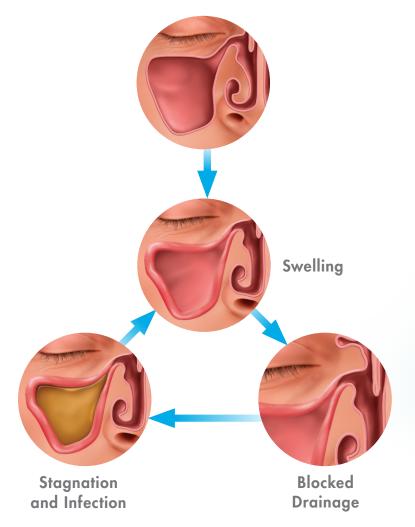
You then swallow the mucus, and your stomach acid destroys the bacteria and pollutants.



### What is Sinusitis?

### Typical Sinusitis Symptoms:

Sinusitis (or rhinosinusitis) is an inflammation or swelling of the sinus lining and drainage pathways, which can lead to poor or blocked sinus drainage.

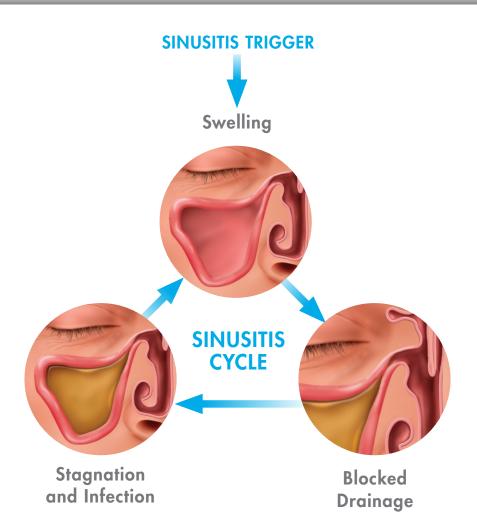


- Bad breath or loss of smell
- Cough, often worse at night
- Fatigue and generally not feeling well
- Fever
- Headache pressure-like pain, pain behind the eyes, toothache, or tenderness of the face
- Nasal stuffiness and discharge
- Sore throat and postnasal drip

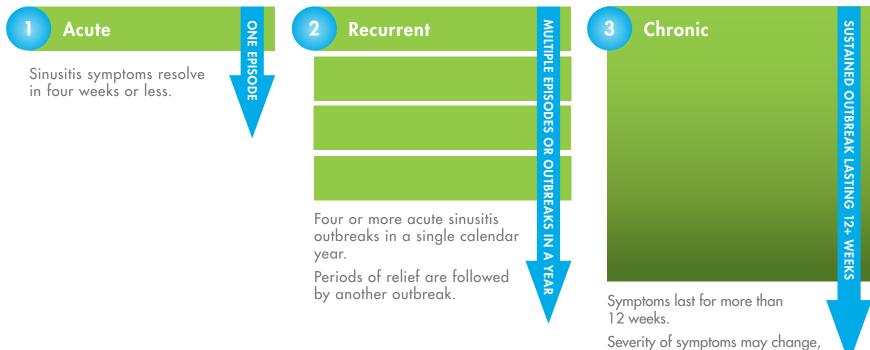
### What Causes Sinusitis?

#### Possible sinusitis triggers:

- Common cold and other viral respiratory illnesses
- Allergies or mold sensitivity
- Environmental irritants such as air pollution, or tobacco smoke
- Nasal polyps that block or slow drainage
- Anatomy variations, such as a deviated septum, that narrow drainage pathways



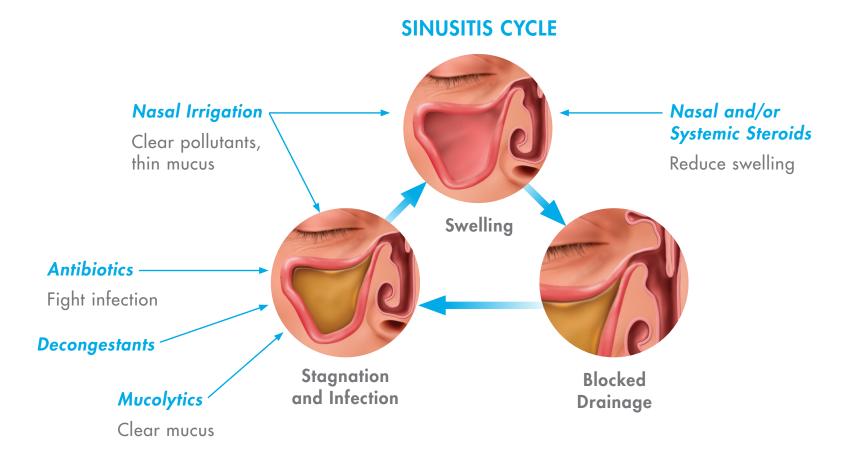
### Types of Sinusitis



but will not completely resolve.

POTENTIAL TREATMENT OPTIONS				
	Acute	Recurrent	Chronic	
Medical Therapy	YES	YES	YES	
Balloon Sinus Dilation	NO	YES	YES	
Endoscopic Sinus Surgery	NO	YES	YES	
\				

### Treatment Overview—Medical Therapy



Drugs or combination of drugs are used to reduce swelling, thin mucus and restore drainage.

### Potential Side Effects of Medical Therapy

Medical Therapies to Treat Swelling

#### Nasal and/or Systemic Steroids

Nasal dryness Nosebleeds Medical Therapies to Thin Mucus and Treat Infection

#### **Antibiotics**

Unpleasant aftertaste Upset stomach Mild to severe diarrhea

#### **Decongestants**

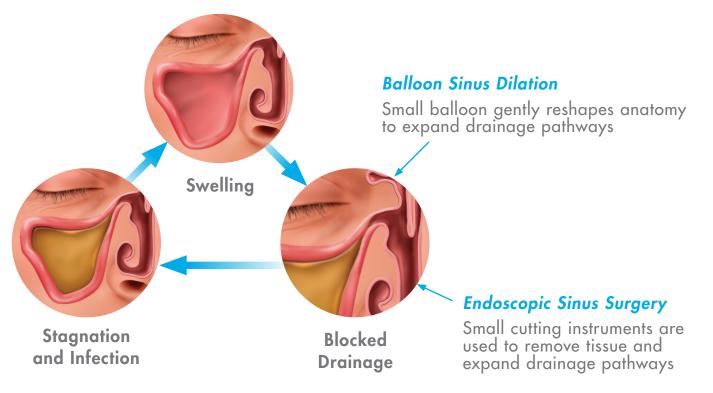
Rebound congestion Increased blood pressure Dizziness Nervousness or irritability Trouble sleeping

#### **Mucolytics**

Dizziness Drowsiness Excitability, nervousness or anxiety Headache Nausea Trouble sleeping

### Balloon Sinus Dilation + Endoscopic Sinus Surgery

### **SINUSITIS CYCLE**



Balloon sinus dilation and endoscopic sinus surgery are used to expand drainage pathways and sinus openings to improve drainage.

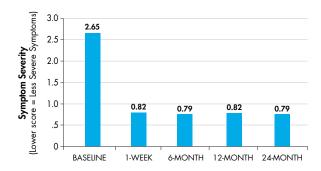
### Comparing Balloon Sinus Dilation & Endoscopic Sinus Surgery

BALLOON SINUS DILATION VS ENDOSCOPIC SINUS SURGERY				
	Office Balloon Sinus Dilation	Endoscopic Sinus Surgery		
	YES	YES		
Is it effective?	Separate studies have shown that patier who receive office balloon sinus dilation endoscopic sinus surgery experience signif lasting improvement in sinusitis symptor			
How does it work?	Small balloons gently reshape anatomy	Cutting instruments remove tissue		
Will I be put under with general anesthesia?	<b>NO</b> Can be performed under local anesthesia in your doctor's office	<b>YES</b> Typically performed with the patient under general anesthesia in an OR		
How long will recovery take?	1 to 2 days <sup>1</sup>	1 to 2 weeks <sup>2</sup>		

Why consider a less invasive approach like office balloon sinus dilation vs. endoscopic sinus surgery?

- Delivers instant, lasting relief<sup>1,3</sup>
- Convenient, comfortable office procedure<sup>4</sup>
- Quick recovery<sup>1</sup>
- May reduce healthcare costs

Balloon sinus dilation improves sinusitis symptoms an average of 70% for at least 24 months<sup>1</sup>



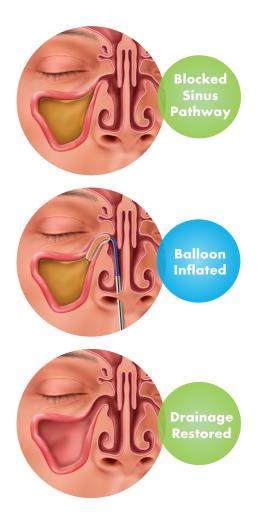
<sup>&</sup>lt;sup>1</sup> Stankiewicz J, Truitt T, Atkins J, Winegar B, Cink P, Raviv J, Henderson D, Tami T. Two-year results: transantral balloon dilation of the ethmoid infundibulum. Int Forum Allergy Rhinol. 2012 May;2(3):199-206.

<sup>&</sup>lt;sup>2</sup> Kemppainen TP, Tuomilehto H, Kokki H, Seppä J, Nuutinen J. Pain treatment and recovery after endoscopic sinus surgery. Laryngoscope. 2007 Aug;117(8):1434-8.

<sup>&</sup>lt;sup>3</sup> Stankiewicz J, Tami T, Truitt T, Atkins J, Liepert D, Winegar B. Transantral, endoscopically guided balloon dilatation of the ostiomeatal complex for chronic rhinosinusitis under local anesthesia. Am J of Rhinology. 2009 May-June; 321-327.

<sup>&</sup>lt;sup>4</sup> Gould, James D., MD FACS. "In-Office Balloon Dilation: Procedure Techniques and Outcomes Using a Malleable Multi-Sinus Dilation Tool." ENT Journal. Vendome Healthcare Media, 19 Dec. 2013.

### How Balloon Sinus Dilation Works



Balloon sinus dilation can treat the maxillary, sphenoid and frontal sinuses.

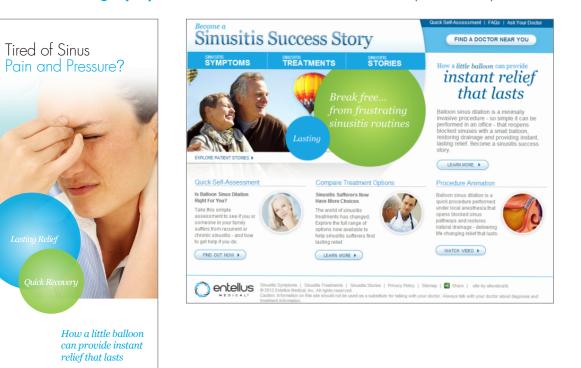
## What Should I Expect the Day of My Procedure?

- The procedure will begin with application of local anesthesia to ensure your comfort. This can take up to 15–30 minutes.
- During the procedure, a thin instrument, with the balloon, will be guided through your nasal passages to the treatment area.
- After being positioned, the balloon will be gently inflated for five seconds and then deflated.
- The balloon may be repositioned and the inflation repeated.
- When dilation is complete, the instrument and balloon will be removed. A typical procedure takes approximately 30 minutes.
- Most people return to normal activity 24 hours after the procedure.

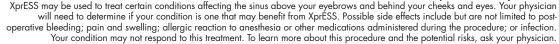
XprESS LoProfile Multi-Sinus Dilation Tool with PathAssist Light Fiber

### For Additional Information

- Review Balloon Sinus Dilation pamphlet
- Visit www.SinusSurgeryOptions.com to see videos and hear patient experiences



#### XprESS<sup>™</sup> Summary Statement:



Caution: Federal (USA) law restricts this device to sale by or on the order of a physician. Entellus and XprESS are trademarks of Entellus Medical, Inc.

> ©2013 Entellus Medical, Inc. 1956-022 rA 01/2013



Entellus Medical 3600 Holly Lane North, Suite 40 Plymouth, MN 55447 866-620-7615